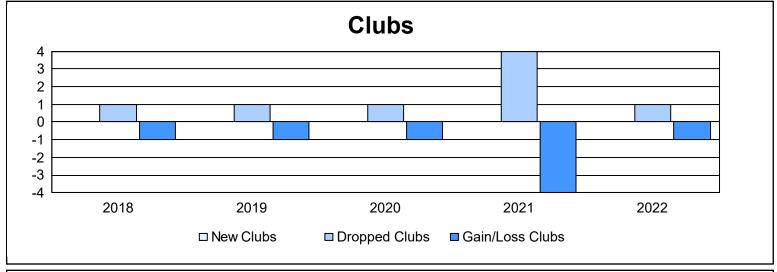
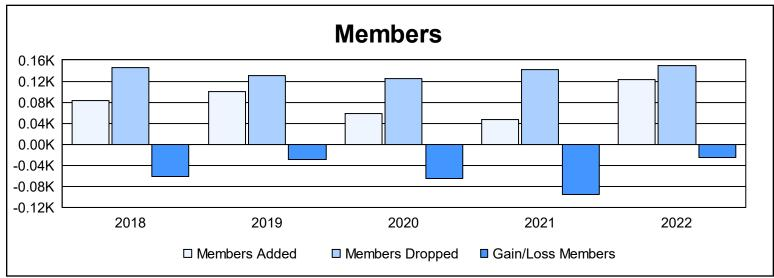
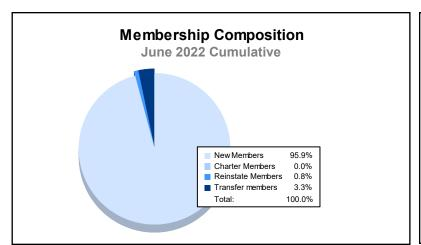
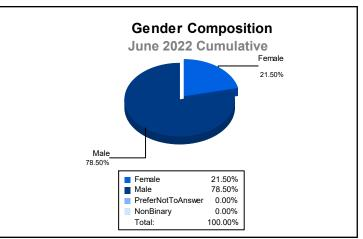
District 13 OH1 As of June 2022 Cumulative

Year	New Clubs	Dropped Clubs	Gain/ Loss Clubs	New Members	Charter Members	Reinstate Members	Transfer Members	Total Member Added	Total Members Dropped	Gain/ Loss Members
2017-2018	0	1	-1	80	0	0	3	83	145	-62
2018-2019	0	1	-1	96	0	2	3	101	131	-30
2019-2020	0	1	-1	53	0	5	1	59	124	-65
2020-2021	0	4	-4	36	3	4	3	46	141	-95
2021-2022	0	1	-1	118	0	1	4	123	149	-26
Average	0	2	-2	77	1	2	3	82	138	-56









MBR0065 Page 2 of 2 1/10/2023 2:32:56AM